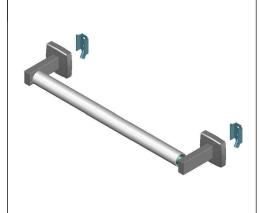
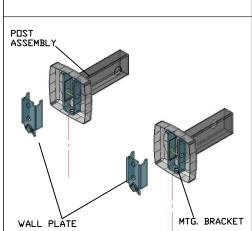
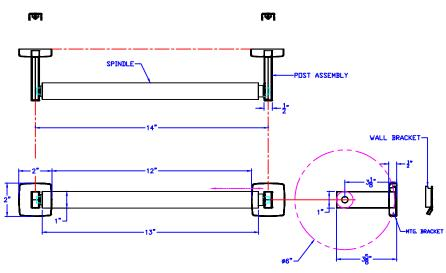


# Technical Data S-4955-XX

### PAPER TOWEL HOLDER







FINISHES: -XX

-SS SATIN STAINLESS

-BS BRIGHT STAINLESS
-PC POWDER COAT (SPECIFY COLOR)

#### Construction:

POST ASSEMBLY: 22 GAUGE TYPE 304 STAINLESS STEEL WALL PLATE: 16 GAUGE TYPE 304 STAINLESS STEEL MOUNTING BRACKET: 16 GAUGE TYPE 304 STAINLESS STEEL SPINDLE: 1"Ø STAINLESS STEEL, SPRING LOADED SET SCREW: 8-32 X 18" PHIL. PAN HD. ZINC PLATE FINISHES AS NOTED.

#### Installation:

FASTEN WALL PLATE.

TILT POST ASSEMBLY UP SLIGHTLY AND ENGAGE OVER WALL PLATE AND PUSH DOWN TO LEVEL. (SET SCREW HOLE AND POST SEAM ARE TOWARDS FLOOR OR DOWN)
THREAD SET SCREW THROUGH POST FLANGE AND MOUNTING BRACKET UNTIL TIGHT.
SET DISTANCE WITH SPINDLE AND REPEAT FOR OTHER POST, ALLOW FOR SPINDLE TO BE REMOVED.
INSERT SPINDLE INTO POST HOLES.

CAUTION: UNIT IS ONLY AS STRONG AS THE ANCHORING DEVICES AND THE WALL ON WHICH IT IS MOUNTED TO.

## Guide Specification:

PAPER TOWEL HOLDER, UP TO 6"Ø. CONCEALED MOUNTING SYSTEM. FABRICATED FROM TYPE 304 STAINLESS STEEL. 1" Ø STAINLESS STEEL SPRING LOADED SPINDLE.